

3.2mmx1.6mm SMD CHIP LED LAMP

Part Number: APT3216QWF/D

White



ATTENTION OBSERVE PRECAUTIONS FOR HANDLING **ELECTROSTATIC** DISCHARGE SENSITIVE

DEVICES

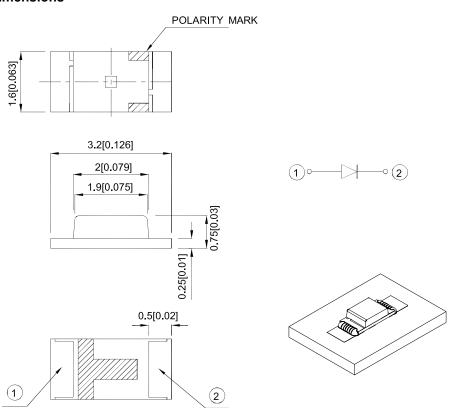
Features

- 3.2mmx1.6mm SMT LED, 0.75mm thickness.
- Low power consumption.
- Wide viewing angle.
- Ideal for backlight and indicator.
- Package: 2000pcs / reel.
- Moisture sensitivity level : level 3.
- RoHS compliant.

Descriptions

- The source color devices are made with InGaN Light Emitting Diode.
- Electrostatic discharge and power surge could damage the LEDs.
- It is recommended to use a wrist band or antielectrostatic glove when handling the LEDs.
- All devices, equipments and machineries must be electrically grounded.

Package Dimensions



SPEC NO: DSAI2506

APPROVED: WYNEC

- 1. All dimensions are in millimeters (inches).
- 2. Tolerance is ±0.2(0.008") unless otherwise noted.
- The specifications, characteristics and technical data described in the datasheet are subject to change without prior notice.
 The device has a single mounting surface. The device must be mounted according to the specifications.

REV NO: V.10B

CHECKED: Allen Liu

DATE: APR/08/2015 PAGE: 1 OF 6 DRAWN: L.Q.Xie ERP: 1203001960

Selection Guide

Part No.	Dice	Lens Type	lv (mcd) [2] @ 20mA		Viewing Angle [1]
			Min.	Тур.	201/2
APT3216QWF/D	White (InGaN)	Yellow Fluorescent	120	250	120°

Notes:

- 1. θ 1/2 is the angle from optical centerline where the luminous intensity is 1/2 of the optical peak value.
- Luminous intensity / luminous Flux: +/-15%.
 Luminous intensity value is traceable to the CIE127-2007 compliant national standards.

Electrical / Optical Characteristics at TA=25°C

Liectrical / Optical Characteristics at TA-23 C							
Symbol	Parameter	Device	Тур.	Max.	Units	Test Conditions	
VF [1]	Forward Voltage	White	3.3	4.0	V	IF=20mA	
lr	Reverse Current	White		50	uA	V _R = 5V	
X [2]	Chromaticity Coordinates	White	0.31				
Y [2]	Chilomaticity Coordinates		0.31				
С	Capacitance	White	100		pF	VF=0V;f=1MHz	

Notes:

- 1. Forward Voltage: +/-0.1V.
- 2. Measurement tolerance of the chromaticity coordinates is ± 0.01 .
- 3. Excess driving current and/or operating temperature higher than recommended conditions may result in severe light degradation or

Absolute Maximum Ratings at TA=25°C

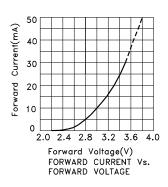
Abootato maximam ratingo at 17. 20 0					
Parameter	White	Units			
Power dissipation	120	mW			
DC Forward Current	30	mA			
Peak Forward Current [1]	150	mA			
Reverse Voltage	5	V			
Operating Temperature	-40°C To +85°C				
Storage Temperature	-40°C To +85°C				

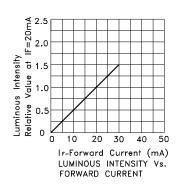
1. 1/10 Duty Cycle, 0.1ms Pulse Width.

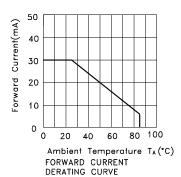
SPEC NO: DSAI2506 **REV NO: V.10B DATE: APR/08/2015** PAGE: 2 OF 6 APPROVED: WYNEC **CHECKED: Allen Liu** DRAWN: L.Q.Xie ERP: 1203001960

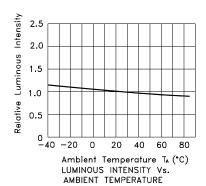
White

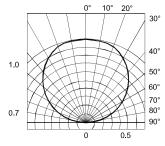
APT3216QWF/D











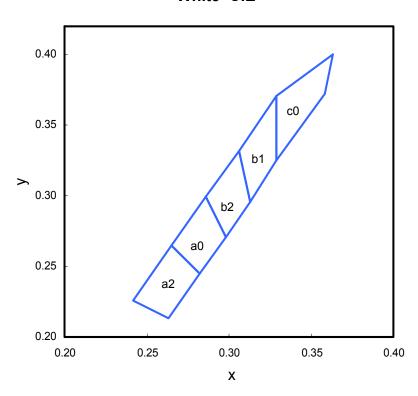
SPATIAL DISTRIBUTION

 SPEC NO: DSAI2506
 REV NO: V.10B
 DATE: APR/08/2015
 PAGE: 3 OF 6

 APPROVED: WYNEC
 CHECKED: Allen Liu
 DRAWN: L.Q.Xie
 ERP: 1203001960

APT3216QWF/D





	x	у		x	у		x	у
a2	0.263	0.213	а0	0.282	0.245		0.298	0.271
	0.282	0.245		0.298	0.271	b2	0.313	0.296
	0.265	0.265		0.286	0.299	UZ	0.306	0.332
	0.242	0.226		0.265	0.265		0.286	0.299
b1	0.313	0.296	c0	0.329	0.325			
	0.329	0.325		0.358	0.372			
	0.329	0.371		0.363	0.400			
	0.306	0.332		0.329	0.371			

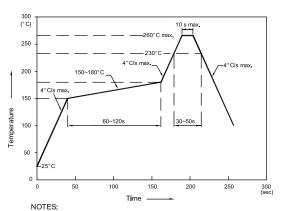
Notes: Shipment may contain more than one chromaticity regions. Orders for single chromaticity region are generally not accepted. Measurement tolerance of the chromaticity coordinates is ±0.01.

DATE: APR/08/2015 SPEC NO: DSAI2506 REV NO: V.10B PAGE: 4 OF 6 APPROVED: WYNEC **CHECKED: Allen Liu** DRAWN: L.Q.Xie ERP: 1203001960

APT3216QWF/D

Reflow soldering is recommended and the soldering profile is shown below. Other soldering methods are not recommended as they might cause damage to the product.

Reflow Soldering Profile For Lead-free SMT Process.

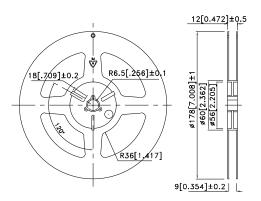


- 1. We recommend the reflow temperature 245°C(+/-5°C). The maximum soldering temperature should be limited to 260°C.
- 2. Don't cause stress to the epoxy resin while it is exposed $% \left(1\right) =\left(1\right) \left(1\right)$
- to high temperature.
 3.Number of reflow process shall be 2 times or less.

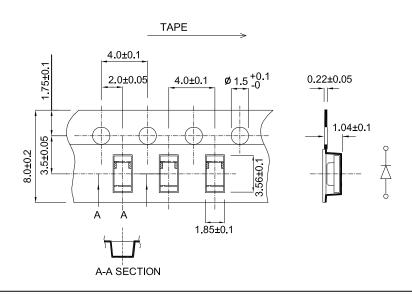
Recommended Soldering Pattern (Units: mm; Tolerance: ± 0.1)

1.75 | 2.0 | 1.75

Reel Dimension



Tape Dimensions (Units : mm)

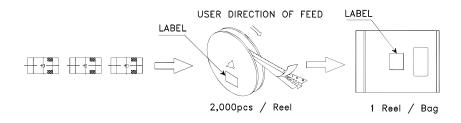


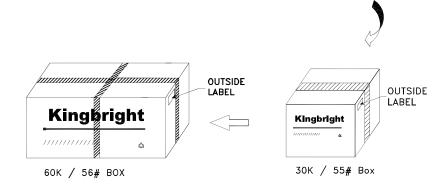
SPEC NO: DSAI2506
APPROVED: WYNEC

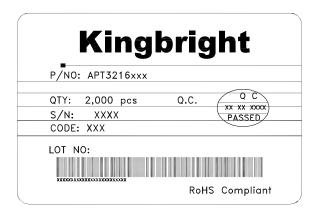
REV NO: V.10B CHECKED: Allen Liu DATE: APR/08/2015 DRAWN: L.Q.Xie PAGE: 5 OF 6 ERP: 1203001960

PACKING & LABEL SPECIFICATIONS

APT3216QWF/D







Terms and conditions for the usage of this document

- 1. The information included in this document reflects representative usage scenarios and is intended for technical reference only.
- 2. The part number, type, and specifications mentioned in this document are subject to future change and improvement without notice. Before production usage customer should refer to the latest datasheet for the updated specifications.
- 3. When using the products referenced in this document, please make sure the product is being operated within the environmental and electrical limits specified in the datasheet. If customer usage exceeds the specified limits, Kingbright will not be responsible for any subsequent issues.
- 4. The information in this document applies to typical usage in consumer electronics applications. If customer's application has special reliability requirements or have life-threatening liabilities, such as automotive or medical usage, please consult with Kingbright representative for further assistance.
- 5. The contents and information of this document may not be reproduced or re-transmitted without permission by Kingbright.
- 6. All design applications should refer to Kingbright application notes available at http://www.KingbrightUSA.com/ApplicationNotes

 SPEC NO: DSAI2506
 REV NO: V.10B
 DATE: APR/08/2015
 PAGE: 6 OF 6

 APPROVED: WYNEC
 CHECKED: Allen Liu
 DRAWN: L.Q.Xie
 ERP: 1203001960